

Plants, Materials & Supplies

A. 4-in-1 Sweet Cherry (1)

B. Black Lace Elder™ PW® (1)

C. 'Karl Foerster' Feather Reed Grass (3)

D. Shrub Rose (2) Selection may vary

E. Carpet Rose (1) Selection may vary

F. Kale (Annual)(1):

(Plant in Spring for Late Summer/Fall Harvest)

G. Tomato (Annual), such as Beefsteak

(Plant in Spring for Late Summer/Fall Harvest)

H. Brazelberry® Blueberry (11)

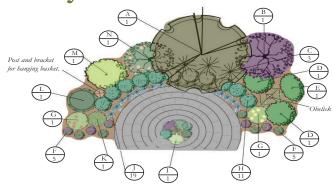
(Alternate 2 of 4 varieties for cross-pollination)

I. Potted Herbs: Dill, Rosemary, Basil,

Lemon Thyme, Oregano, Parsley (1 each)

J. Lavender (19)

Easy Edibles (\$1800 - \$2100 depending on plant/ accessory selections)



K. Cucumber (Annual) such as Patio Snacker (1)

L. Brazelberry® Raspberry, Potted (1)

M. Upright Japanese Maple (1)

N. Toyo-Nishiki Flowering Quince (1)

Glazed Artisan Pots for herbs and berries (2)

Parkwood® 3 in 1 Planting Mix (30 bags)

Parkwood® Enriched Potting Mix (8 Bags)

Decorative Bracket/ Hanging Tomatoes, Obelisk and Annual Beans

Parkwood® Transplanter (2)

Parkwood® Flower Plant Food 15-30-15 (1)

10 Essential Tools

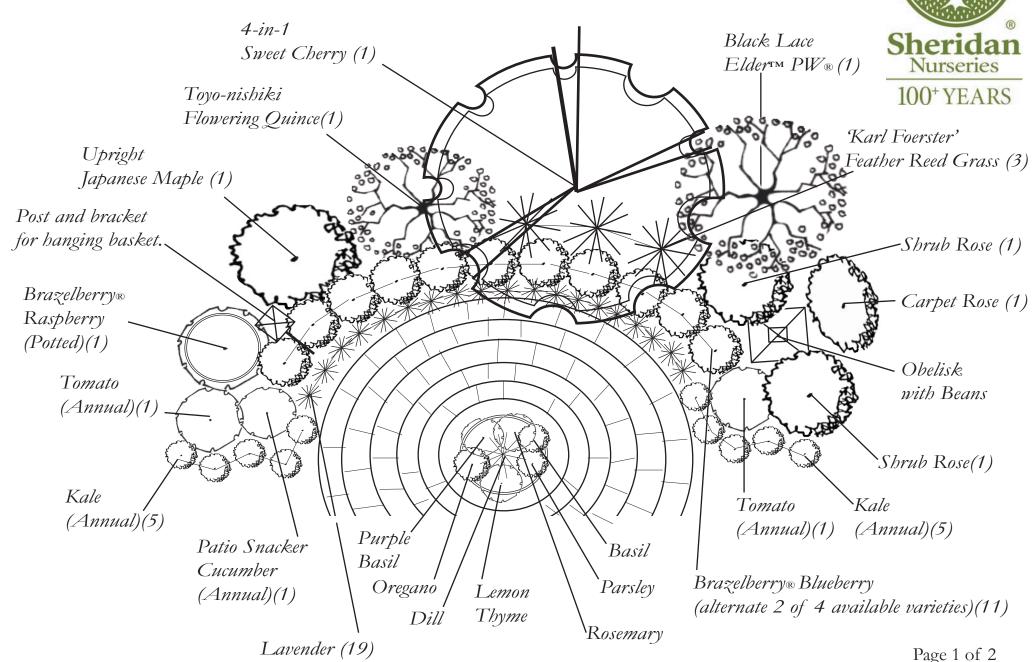
Garden Spade, Hoe, Hard Rake, Pruners, Garden Hose w/Nozzle, Good Broom, Hand Trowel, Fan Rake, Wheelbarrow.



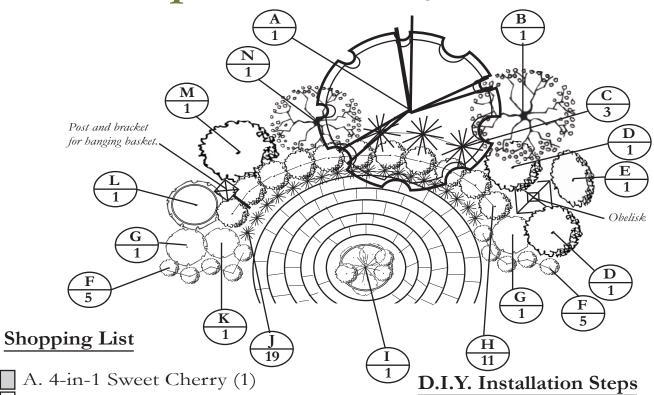


Easy Edibles

Plant Species and variety may vary by store and availability.



Landscape Plan: Easy Edibles



- B. Black Lace Elder™ PW® (1)
- C. Karl Foerster Feather Reed (3)
- D. Shrub Rose (2) Selection may vary
- E. Carpet Rose (1) Selection may vary
- F. Kale (Annual)(1):

(Plant in Spring for Late Summer/Fall Harvest)

- G. Tomato (Annual), such as Beefsteak (Plant in Spring for Late Summer/Fall Harvest)
- | | H. Brazelberry® Blueberry (11)

(Alternate 2 of 4 varieties for cross-pollination)

- I. Potted Herbs: Dill, Rosemary, Basil, Lemon Thyme, Oregano, Parsley (1 each)
 - J. Lavender (19)
 - K. Cucumber (Annual) such as Patio Snacker
 - L. Brazelberry® Raspberry, Potted (1)
 - M. Upright Japanese Maple (1)
 - N. Toyo-Nishiki Flowering Quince (1)
- Glazed Artisan Pots for herbs and berries (2)
- Parkwood® 3 in 1 Planting Mix (30 bags)
- Parkwood® Potting Soil (8 Bags)
- Decorative Bracket/ Hanging Tomatoes (1)
- Obelisk and Annual Beans (1 each)
- Parkwood® Transplanter (2)
- Parkwood® Flower Plant Food 15-30-15 (1)
- Garden Spade, Hoe, Hard Rake, Pruners, Good Broom, Hand Trowel, Fan Rake, Garden Hose w/Nozzle, Wheelbarrow.

Layout the garden in a full sun location.

Remove sod, stones and debris from area.

Turn half of the Parkwood® 3 in 1 Planting Mix into existing soil.

Place plants as per plan. Mark each location.

Add Parkwood® Enriched Potting Mix to Pots and plant herbs.

In the garden, dig holes twice as wide as container and 20 cm (8") deeper.

Fill in around each plant with Parkwood® 3 in 1 Planting Mix and press firmly to secure in place. Spread remaining.

Water the new beds with Parkwood® Transplanter, diluted and applied as per package.

Water every 2 weeks with Parkwood® Flower Plant Food to encourage blooms and healthy, bountiful crops.

* Vegetable gardens can be integrated into existing or new stylized plans. Enjoy the changing seasons and don't forget to harvest your very local crops!

